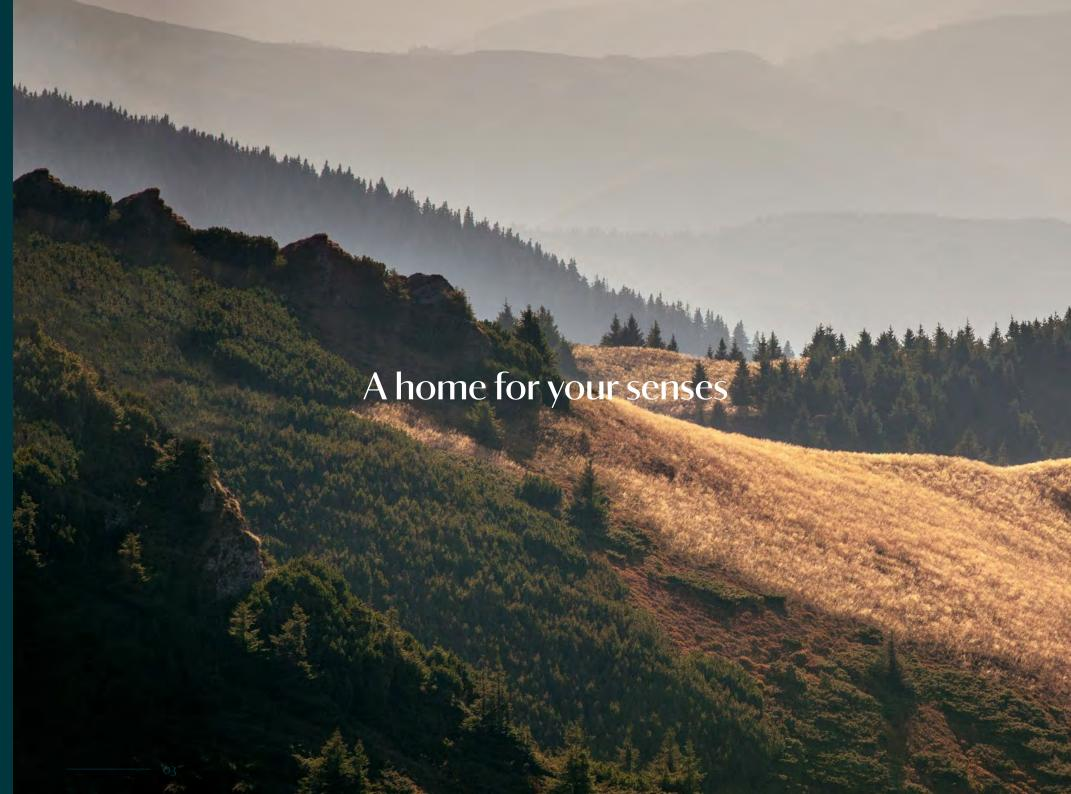
Tinakilly Park County Wicklow







This is a home with a sense of purpose and balance, a home where you can reside, connect and grow...
This is remarkable living

Left: Tinakilly Park and

exterior of houses

Previous: Wicklow mountains landscape


A new way of living

There's something welcoming about
Tinakilly Park. It could be the idyllic
setting on the threshold of the historically
scenic grounds of Tinakilly Country
House. Maybe it's the passive nature of
these stylish future-proofed 3, 4 and 5
bedroom detached & semi-detached A2
rated homes that instill a sense of peace.
Designed for sustainable living, this new
address neighbours charming Wicklow
town with easy access to the all area's
cultural curiosities and conveniences.

At Tinakilly Park we'd like to invite you to make your mark without leaving a trace.



_____ 04



Styled by nature

Tinakilly Park's elegantly designed interiors and thoughtful green spaces give you an immediate sense of home. Spaces are inspired by mature woodland, earthy tones and biophilic living.

The interiors are a fusion of old and new inspired by the neighbouring Tinakilly Country House Hotel and the contemporary needs of the next generation.



















Live a sustainable life in Tinakilly Park


Right: Tinakilly Park

Our philosophy at D/RES is based on the understanding that humans need a connection to nature in order to thrive. We achieve this by incorporating the use of natural elements and innovative processes in our designs to improve well-being, comfort, and create a wholly positive living experience.

By prioritising natural light, open access to nature and energy efficiency, we create sustainable, inclusive and empowered communities. Natural elements within our designs create a timeless beauty. Through the combination of nature and modern designs, a contemporary and unique style emerges. Materials and textures that reflect the natural environment bring comfort, warmth and a sense of pride for the homeowner.

Good design future proofs a home, provides low energy costs, minimises environmental impact and supports biodiversity for new communities to thrive.






Left: White butterflies on purple lupin by the sea

Right: Wildflower meadows and native woodland areas

Between the hills and the sea

Between the wild and the human



Nature at your doorstep

Our people-centric design of Tinakilly Park seamlessly connects all the homes with the vibrant natural elements of our diverse 8 hectare landscaped surroundings.

We have increased the ecological value of Tinakilly Park through the installation of native woodland, wildflower meadows and integrating natural water features to create a haven for both residents and wildlife.

Your habitat

Top Right: Cakes and sweet treats from Avoca Mount Usher

Bottom Right: Fresh produce from Wicklow farmers market

Far Right: Weekend dinners and lunches dining out with friends

Next Page: Wicklow port and landscape

Your new locals

There is a wealth of culinary opportunities The Firehouse Bakery (Wicklow in your new locality. Wicklow Town, Rathnew and the surrounding hinterland offer a wide variety of eateries, cafes and country pubs. From fine dining on your doorstep at the award winning Brunel Restaurant at Tinakilly House Hotel to brunch in the Brass Fox, 5 minutes away. Why not try Sorrel & Eve for a spot of lunch or relax in the gardens of Hunter's Hotel as you enjoy Afternoon Tea.

Town), Avoca (Mount Ushers Gardens, Ashford), Alaska Bakes (Rathnew) and Nicks Coffee (Wicklow Town) are among the local artisan bakeries that will entice you with the aroma of warm breads, baked treats and freshly roasted coffee.









Indulge your senses and embrace a new way of living



Left: Dereck Dunne local butcher, Wicklow Town

Top Right: Glendalough lake-side walkways

Bottom Right: View of Wicklow Mountains

Far Right: Strawbridge Country Furnishings





A sense of home

Situated on Tinakilly Country House, a graceful Victorian home constructed in the mid 1800s and steeped in local history, Tinakilly Park is ideally located for the perfect balance between nature and the comforts of contemporary living. Tinakilly Park provides a world for your senses at your doorstep; from the scent of the soft forest floor to the splash of wellies in the tide, or the panoramic hilltop view, made more beautiful by being hard won in an afternoon's hike. There are other reasons to make your home here, but none better.



24

Amenities



- The Bridge Tavern
- The Brass Fox
- Blue Seafood Restaurant
- Shay Doyle's pub
- Alaska Bakes
- The Mariner
- Avoca Mount Usher
- Philip Healy's
- Sorrel & Eve
- Retail Centre (upcoming)
- Nick's Coffee

- Supervalu

Schools:

- Wicklow Educate Together NS (P/S)
- Gaelscoil Chill Mhantáin (P)
- St. Coen's National School (P)
- Coláiste Chill Mhantáin (S)
- Clermont Campus

Hotels:

- Hunter's Hotel
- Tinakilly House Hotel



Sports Clubs & Parks:

- Wicklow Rovers
- Rathnew GAA
- St. Patrick GAA
- Wicklow Rugby Club
- Rathnew AFC
- Wicklow Tennis Club
- Wicklow Sailing Club
- Murrough Skate Park
- Murrough Playground
- Ballynerrin Playground



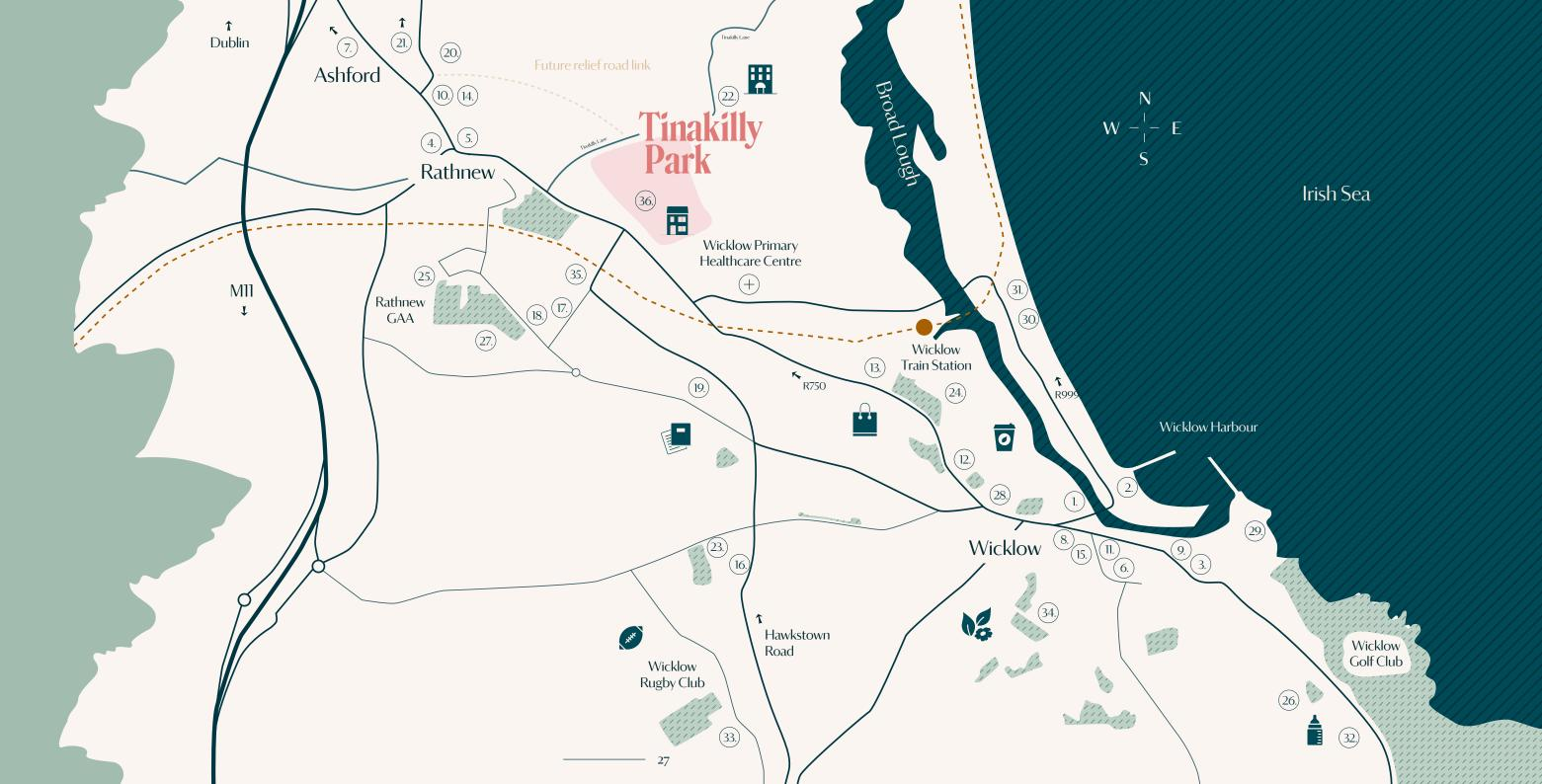
Crèches:

- Ashvale Crèche
- Smarties Pre-School
- Safari Childcare (upcoming)



Home:

Tinakilly Park







Right: Wicklow Town train station

Middle: Hunters Hotel







Out and About: A sense of your surroundings

Wicklow's windswept coastline within walking distance. A short stroll to the shops. A brief trek and you're watching the waters of Broad Lough as it rolls gently seaward.

Tinakilly Park residents can thrive as they embrace the work/life balance on offer. There are, of course, regular commuting services to Dublin city centre. And you can connect to both south and north of the country with convenient access to the MII, linking to the M50 and onto the major destinations around Ireland.

However, you can also find yourself sipping warm, freshly ground coffee in Rathnew, a brisk ten minute promenade from your front door.

Travel times

BY FOOT

Main Street Rathnew	10 mir
Aldi	10 min
The beach	20 mir
Wicklow Train Station	22 mir
Broad Lough	25 min

BY TRAIN

o Greystones	13 min
o Dún Laoghaire	41 min
o Grand Canal Dock	1hr 2 min
o Pearse	1hr 4 min
o Connolly	1 hr 12 min

BY CAR

NII	6 mins
M50	20 mins
St. Stephen's Green	60 mins
Dublin Airport	55 mins

 \sim 28

A Sense of place



Tinakilly is situated for the perfect balance between nature and the comforts of contemporary living.



Site map



C. Li
Subject to planning permission

House Types:

HOUSE TYPE N1

— M1	The Chaffinch HOUSE TYPE M1	3 BEDROOM, SEMI-DETACHED C. 108.4 SQ.M / 1,166.8 SQ.FT
- N1	The Guillemot HOUSE TYPE N1	3 BEDROOM, SEMI-DETACHED C. 109.4 SQ.M / 1,177.5 SQ.FT

- N1a	The Warbler	3 BEDROOM, SEMI-DETACHED
Nia	HOUSE TYPE N1a	C. 111.1 SQ.M / 1,195.8 SQ.FT

The Sand Piper	4 BEDROOM, SEMI-DETACHED
HOUSE TYPE OI	C. 131 SQ.M / 1,410 SQ.FT

The Wren	4 BEDROOM, SEMI-DETACHED
HOUSE TYPE Ola	C. 132.6 SQ.M / 1,427.2 SQ.FT

The Sand Martin	4 BEDROOM, SEMI-DETACHED
HOUSE TYPE P1	C. 146 SQ.M / 1,571.5 SQ.FT

The Kingfisher	4 BEDROOM, SEMI-DETACHED
HOUSE TYPE Pla	C. 147 SQ.M / 1,582.3 SQ.FT

The Peregrine	3 BEDROOM, SEMI-DETACHED
HOUSE TYPE P1b	C. 111.1 SQ.M / 1,195.8 SQ.FT

The Merlin	5 BEDROOM, SEMI-DETACHED
HOUSE TYPE Z1	C. 207.6 SQ.M / 2,234.6 SQ.FT

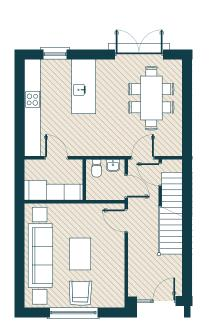
The Redwing	5 BEDROOM, SEMI-DETACHED
HOUSE TYPE Z1a	C. 208.2 SQ.M / 2,241 SQ.FT

Z1b	The Skylark HOUSE TYPE ZIB	5 BEDROOM, DETACHED C. 211.8 SQ.M / 2,279.8 SQ.FT
	HOUSE TIPE ZIU	C. 211.0 3Q.M / 2,2/ 3.0 3Q.1 1



The Chaffinch - M1

3 BEDROOM, SEMI-DETACHED, C. 108.4 SQ.M / 1,166.8 SQ.FT



GROUND FLOOR



FRONT ELEVATION



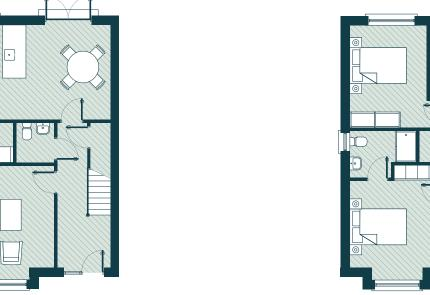
FIRST FLOOR

note: A handed version may apply depending on location within the scheme, please speak to your sales agent for ation. Floor plans, room areas and dimensions are indicative only and subject to change. In line with our policy of continuous

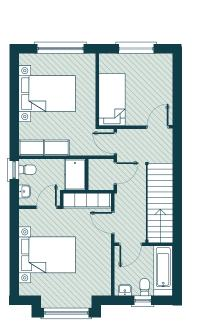
The Guillemot - N1

3 BEDROOM, SEMI-DETACHED, C. 109.4 SQ.M / 1,177.5 SQ.FT





GROUND FLOOR



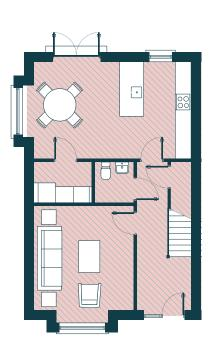
FIRST FLOOR

nation. Floor plans, room areas and dimensions are indicative only and subject to change. In line with our policy of continuous vernent we reserve the right to alter the layout, building style, landscaping, and specifications at anytime without notice.

Z1b —

The Warbler - N1a

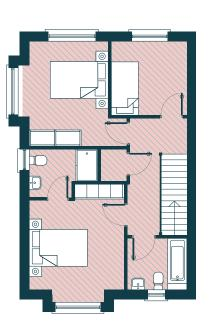
3 BEDROOM, SEMI-DETACHED, C. 111.1 SQ.M / 1,195.8 SQ.FT



GROUND FLOOR



FRONT ELEVATION

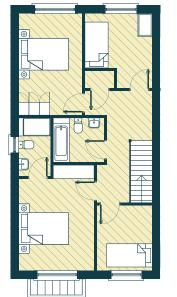


FIRST FLOOR

The Sand Piper - O1

4 BEDROOM, SEMI-DETACHED, C. 131 SQ.M / 1,410 SQ.FT





GROUND FLOOR

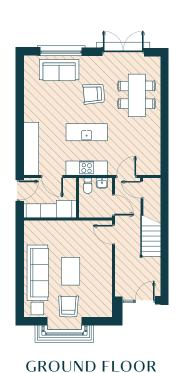


FIRST FLOOR

Z1b —

The Wren - Ola

4 BEDROOM, SEMI-DETACHED, C. 132.6 SQ.M / 1,427.2 SQ.FT





FRONT ELEVATION



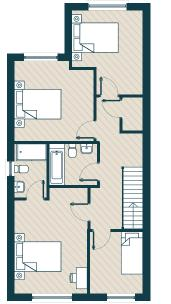
FIRST FLOOR

The Sand Martin - P1

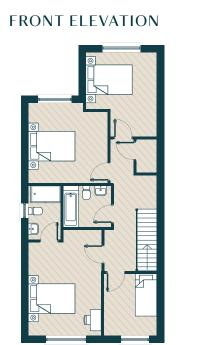
4 BEDROOM, SEMI-DETACHED, C. 146 SQ.M / 1,571.5 SQ.FT

GROUND FLOOR





FIRST FLOOR



Z1a —

Z1b —

The Kingfisher - Pla

4 BEDROOM, SEMI-DETACHED, C. 147 SQ.M / 1, 582.3 SQ.FT

GROUND FLOOR



FRONT ELEVATION



FIRST FLOOR

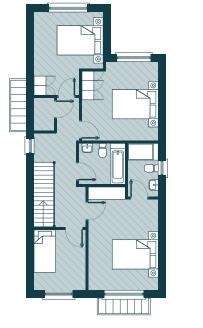
The Peregrine - P1b

4 BEDROOM, DETACHED, C. 145.7 SQ.M / 1,568.3 SQ.FT

GROUND FLOOR





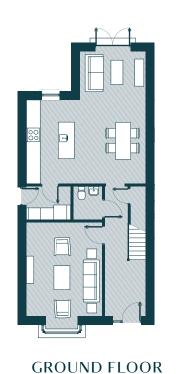


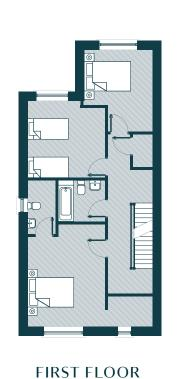
FIRST FLOOR

Z1b —

The Merlin - Z1

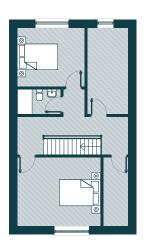
5 BEDROOM, SEMI-DETACHED, C. 207.6 SQ.M / 2,234.6 SQ.FT











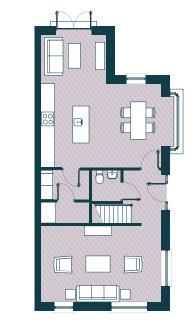
SECOND FLOOR



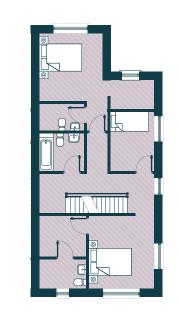
5 BEDROOM, DETACHED, C. 208.2 SQ.M / 2,241 SQ.FT



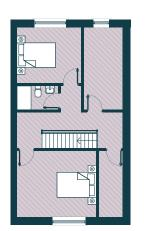
FRONT ELEVATION

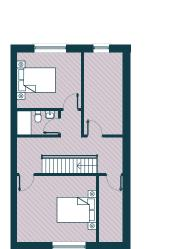






FIRST FLOOR





SECOND FLOOR

The Skylark - Z1b

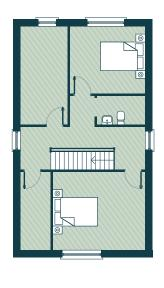
<u>5 BEDROOM, DETACHED,</u> C. 211.8 SQ.M / 2,279.8 SQ.FT




FRONT ELEVATION







SECOND FLOOR



ease note: A handed version may apply depending on location within the scheme, please speak to your sales agent for rrification. Floor plans, room areas and dimensions are indicative only and subject to change. In line with our policy of contir provement we reserve the right to after the layout, building style, landscaping, and specifications at anytime without notice

House specifications



EXTERNAL FEATURES

- High quality brick and self coloured render facades
- UPVC high performance double glazed windows with low U-value for energy efficiency
- Large glazed patio doors to private rear gardens
- Side passage gate (where applicable)
- Paved patio area to rear garden with external wall light
- Seeded gardens with secure post and panel fencing to rear gardens
- Quality paved front driveways to accommodate parking (where applicable)
- External tap to the rear
- External weatherproof electrical point to rear

INTERNAL FINISHES

- Shaker timber painted doors
- · Satin chrome finish ironmongery
- · Internal smooth finish painting throughout
- Superior quality internal joinery

KITCHENS & UTILITY ROOMS

- Contemporary designed shaker style kitchens with soft-close doors and drawers
- Fully integrated oven, hob, dishwasher and fridge/ freezer appliances*
- Separate utility room with below counter top space provided for washing machine and dryer

BATHROOMS & ENSUITES

- · Ideal Standard sanitary ware to all bathrooms
- Tiling supplied to all floors in downstairs WC, main bathroom, and ensuite
- Tiling supplied to wet area walls in main bathroom, and ensuite
- Contemporary shower enclosure complete with pressurised water supply
- Heated towel rails to all bathrooms

SECURITY & SAFETY

- Ultra Tech hardwood Munster Joinery front door with multi point locking system
- Smoke detectors fitted throughout (mains powered with battery backup)
- Carbon monoxide detection
- Hard wired for future intruder alarm system
- · Safety restrictors provided on upper floor windows

WARDROBES

• Contemporary fitted wardrobes to selected bedrooms

BUILDING ENERGY EFFICIENCY

Our homes are A-rated and have been constructed to achieve a minimum of an A2 Building Energy Rating. A range of passive and active energy management measures have been incorporated to include, Daikin Heat Pump & Mechanical Heat Recovery ventilation system, uPVC windows with double glazing, high levels of thermal insulation and airtightness to improve the buildings energy efficiency. Keeping the heat in and your energy bills down.

Optional Extra's to reach Al energy rating: Solar PV Panels **

Solar panels will generate electricity for your home reducing your carbon footprint, energy bills and demands on the national grid

Battery Storage **

A Smart Battery collects the electricity from the solar panels during the day to be used in the evening. The battery can also charge at night from the grid when electricity is cheaper

** Future-proof PV and Battery storage not included in the standard specification please speak with our agents

HEATING

- Daikin air-to-water heat pump to provide all hot water needs
- · Zone controlled heating to each floor
- Boosted water supply to ensure ample water pressure in showers
- Mechanical Heat Recovery ventilation system ensuring good air quality

MEDIA & COMMUNICATIONS

- Wired for high speed broadband (Cat 6)
- Telephone & data points in all living areas and master bedrooms
- USB charging point in main living room, kitchen and master bedroom
- Main infrastructure installed to accommodate Virgin Media/Eir/Siro

ELECTRICAL

- Generous lighting and power points
- Satin chrome sockets and light switches in kitchen worktop area
- Future proofing for electrical car charging point on curtilage spaces only

Future proofing

- Future proofing for solar PV **
- Future proofing battery storage **

WARRANTY

- 10-year HomeBond Warranties cover provided
- * Subject to contracts being signed within 21 days.
- ** Future-proof P nd Battery storage as optional please speak with our agents







Positive Living by D/RES

D/RES in association with our energy partner PINERGY want to offer a unique opportunity to future proof your new home through a Positive Living Upgrade.

This pioneering energy saving system will cut your energy bills by up to 55% and give you complete control over your energy consumption. This upgrade will propel your new home to the highest level of energy efficiency and provides the opportunity to join an exclusive group of only 300 Al (BER) homes in Ireland.

This dynamic upgrade increases the long-term value of your house and reduces your carbon footprint. The system utilises smart batteries to store electricity generated from solar panels, and an intelligent energy hub to manage electricity use throughout your home.

HOW IT WORKS

Generate

Solar panels will be installed on your roof. They will generate electricity throughout the year to reduce your reliance on grid electricity.

Store

The battery is a key part of the energy management in the home. The battery stores generated solar energy during the day to be used when needed. The battery can be charged from the solar panels or the electricity grid, to ensure you always have battery energy when you need it most.

Optimise

The intelligent energy hub is the brains of the system. It provides visibility of your generation, storage and consumption of electricity in real time. The hub learns how you use your home and plans the most cost effective electricity to be used at all times.

Charge

The option of installing a electric vehicle charging station can be added to the Smart Energy Upgrade for an additional fee.

Why should you get the smart energy upgrade?

SAVE ENERGY

Smart energy management will allow you to make better decisions about how you use energy in your home. With clear information on your usage every hour you can see where energy is being wasted and what you can do to improve your energy use.

LOWER ENERGY BILLS

Using the renewable energy combined with the smart energy hub and day and night tariffs will save you money and also reduce the carbon emissions associated with your home. Carbon emissions will reduce by over 1.5 tonnes of CO₂ per year.

BE PART OF THE SOLUTION

Through self generation of electricity you will be helping the country meet its targets for renewable energy and decarbonising the energy grid and make a difference in meeting the climate change challenge.

Traditional home

Not green, not eco, not smart

Savings: 0%



COSTS PER YEAR €1,600

COSTS PER YEAR €700

Green house (PV & battery)

Eco tariff and smart optimisation

SAVINGS €900/a



Making life remarkable

D/RES Properties is an established building company which is at the forefront of innovation and ingrained in almost 50 years of Durkan house building history. The Durkan family has become one of the best-known house builders in the Irish market and the name is synonymous with the delivery of quality family homes. The company is run by Patrick Durkan who continues his father's tradition of good customer service and high quality that tradespeople are proud to deliver.

We have a long history of constructing quality assured homes across the Greater Dublin and Wicklow area including developments locally in Eastmount, Delgany and Ballinahinch Wood, Ashford.

Our team delivers award winning homes in healthy living environments to Ireland's homeowners. Key to the success of our developments is our engagement with surrounding communities, being a responsible neighbour and handling our day-to-day operations in an environmentally efficient and sensitive way.

Top Left:Top Right:EastmountBallinahinch Wood

ttom Left: Bottom Right: stmount Dun Sí

We are customer focused, which is at the heart of our business.
Our commitment is to cater for the homeowner's requirement of a high-quality home and our intrinsic understanding of the Irish market makes us ideally placed to create Ireland's next generation communities.

To find out more about our other developments please visit www.dres.ie









50

Ardale Property Group

Ardale is an established Irish development and strategic land investment company.

At our core, we are focused on crafting strategic lands into new communities to be proud of with new homes and employment centres with supporting infrastructure such as cycleways, parks, and playgrounds as well as childcare and nearby neighbourhood retail.

We use our expertise and knowledge to create a strong masterplan that all stakeholders in a project from the local authority to the local community can get behind. Early-stage delivery of infrastructure such as new roads, retail, community, and sports facilities are a key component of our approach, which helps us to quickly bring new communities to life.

Ardale currently have developments and land under management valued in excess of €300 million with the ability to deliver over 3,000 top quality residential units as part of a number of new communities.

Ardale shareholders have been at the forefront of land planning and development for over 20 years, having owned and developed some of the most high-profile developments in the country. More information on Ardale can be found at their website at www.ardaleproperty.com



Express your interest and contact our agents today

DEVELOPER

D/RES Properties

Third Floor,
Donnybrook House,
36-42 Donnybrook Road,
Dublin 4

DISCLAIMER

The information in this document including any plans, descriptions, specifications or dimensions in it or separately provided or communicated to prospective buyers are indicative and intended to act as a guide only. Any such information, plans, descriptions, specifications ordimensions (including also any information or details which may be given verbally) should not be relied upon as the basis for any contract and do not constitute any statement of fact or any representation or warranty. Any plans given are not to scale.

LAND PROMOTER

Ardale Property Group

Unit B4,
Oakfield Industrial Estate,
Ninth Lock Rd, Clondalkin,
Dublin 22

Any measurements/areas are based on approximate gross internal areas (from internal block work excluding all internal finishes). They are estimates only and may vary. It should also be noted that D/RES Properties may make changes to design, features, finishes and specifications. The finished home may therefore vary from the information provided. No employee or representative of Hooke & MacDonald & REA FORKIN has the authority to bind D/RES Properties in any way or to make or give any representation or warranty in relation to this development or any part of it.

SELLING AGENTS

Hooke & MacDonald

+353 (0) 1631 8402 PSRA No: 00 1651 sales@hmd.ie

REA Forkin

+353 (0404) 61933 PSRA no: 002719 wicklow@reaforkin.ie

SOLICITO

Eversheds Sutherland

Earlsfort Center, Earlsfort Terrace, Dublin 2

+353 (0) 1664 4200

DESIGN LEAM

RCHITECT

Scott Tallon Walker Architects

CONSTRUCTION ARCHITEC

BBA Architects

ENGINEERING CONSULTAN

CSC

MECHANICAL & ELECTRIC

PMEP

INTERIOR DESIGNER

CA Design

ANDSCAPE ARCHITECT

Murray & Associates

 $\frac{1}{2}$

Tinakilly Park

County Wicklow tinakillypark.ie